


# **ROTARY MOTION CONTROL**

Application & Selection Guide



# The Nexen Advantage

Continually testing and improving products as well as developing new technology, Nexen's contribution to the industry is now illustrated in the ZSE Zero-Backlash Through-Shaft Brake. With countless bore sizes available across the product family Nexen offers an off-the-shelf, zero-backlash braking solution for shaft holding applications. These spring-engaged, air released brakes eliminate the performance problems associated with electrical brakes for consistent, long lasting performance.

#### **LOW INERTIA**

One-piece hub/clamping-collar assembly lowers inertia and eliminates spline for zero backlash.

#### **OPEN THROUGH BORE -**

Open ended design allows a wide range of shaft diameters to pass through the brake.

#### COOL OPERATION -

Pneumatic disengagement adds no heat, providing cool operation and long life.

Standard electric brakes generate heat when disengaged, lowering the efficiency of the unit. The air-release design of the ZSE requires no energy for operation, resulting in higher, more consistent torque capabilities and lower energy costs.



#### SMOOTH TORQUE TRANSMISSION

Double-taper facing locks down on the housing and hub to create a solid zerobacklash torque transmission interface.

#### TRUE ZERO BACKLASH HOLDING

Unlike some competitors brakes, which use flexible leaf springs to transmit torque, the ZSE is zero-backlash up to 100% of it's rated holding torque. One piece, solid hub increases torsional rigidity.

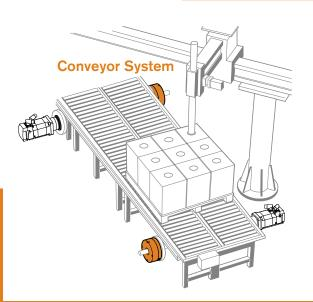
#### **ZERO BACKLASH COUPLING**

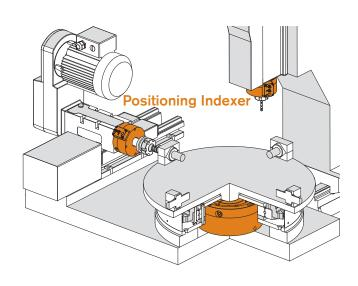
The easy to install, split-hub shaft collar prevents backlash for smooth stopping and precision holding up to 100% of the max holding torque.

#### **COMPACT HOUSING**

The housing is compact in length and diameter, allowing the brake to fit onto short shafts and into small spaces.

# Holding and E-Stop **APPLICATIONS**





Medical Food Equipment Production

Automotive Parts Renewable Energy

Semiconductors •

Printing · C

Paper Converting

## CONFIDENCE. INTELLIGENCE.



## **Industry 4.0 Solution**

Nexen Smart ZSE Brakes (ZSE-S) are available with Industry 4.0 compatible smart internal sensors. These sensors detect the disengagement status and internal unit temperature to maximize machine efficiency and safety.

#### ENGAGEMENT/DISENGAGEMENT VERIFICATION

Having this information available aides with:

- Motor/Drive Programming
- Safe Machine/System Design
- Operational Feedback

#### INTERNAL TEMPERATURE OF UNIT

Having this information available aides with:

- Avoiding Overheat Conditions
- Maximizing Unit Life
- Maximizing Operating RPM



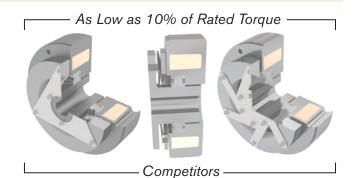
## True. Zero. Backlash.

Nexen ZSE brakes are capable of zero-backlash holding up to 100% of rated torque. Some competitors "zero-backlash" brakes use a hub/rotor with a flexible leaf or diaphragm spring to transfer torque. As a result, some competitors brakes only achieve zero-backlash when utilizing as low as 10% of their full rated torque.

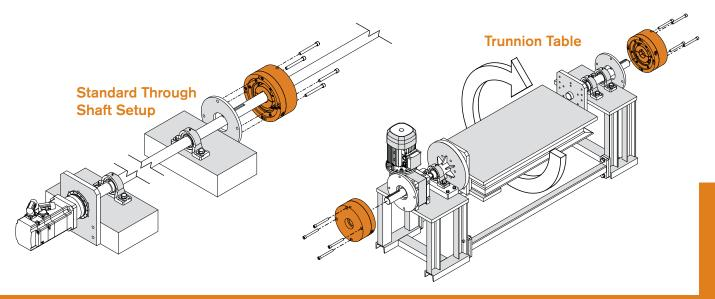
## 100% Rated Torque



nexen



## Holding and E-Stop **APPLICATIONS**



**CNC** Machining

Packaging

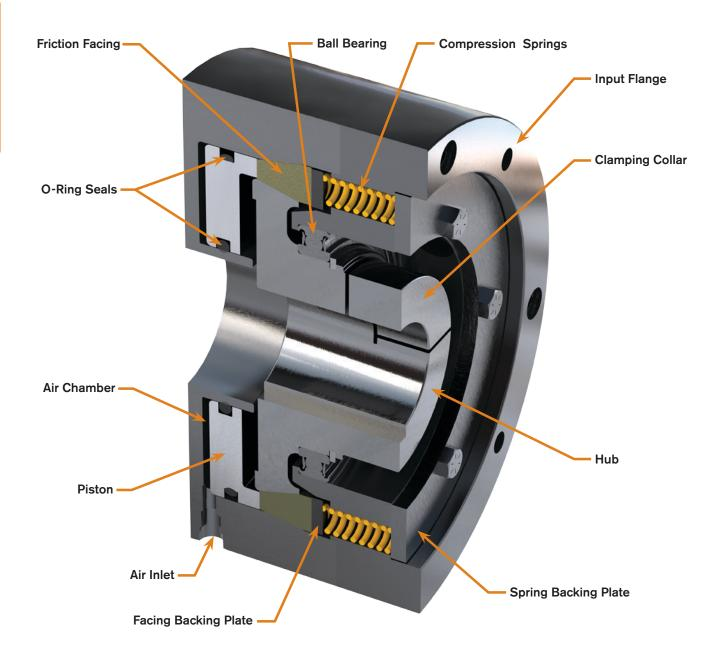
Machine

Robotics Workworking

Conveying

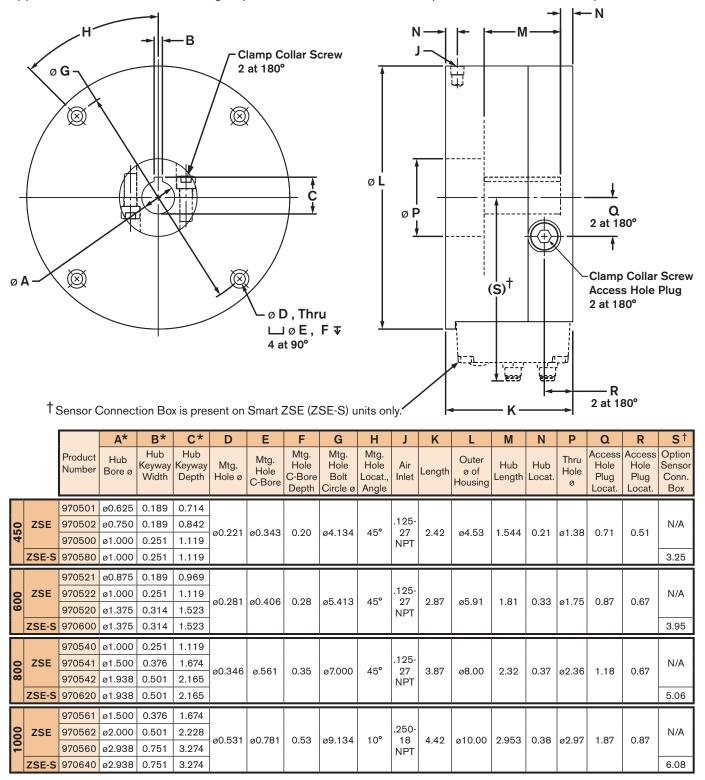
Material Handling

Hoist Winches



## **ZSE Brake Approximate Dimensions**

The following section contains the approximate dimensions for each size of Nexen's ZSE Brake. Always verify product information with the user manual and detailed product drawings when specifying a new brake into your application. Refer to www.nexengroup.com for user manuals, exact product dimensions and specifications.



All Dimensions are in Inches

<sup>\*</sup>Contact Nexen for other Hub Bore Diameters & Keyways. (See specifications table for available range of sizes.)

## **ZSE Brake Specifications**

		ZSE 450	ZSE 600	ZSE 800	ZSE 1000
Minimum Static Torque	Nm	32	75	175	300
Backlash	acklash ArcSec		0		
Max Speed	RPM	5,000 4,000		4,000	
Brake Engagement Time	msec	77	85	108	162
Torsional Rigidity *	Nm/rad	198,104	357,811	709,904	1,343,928
Brake Inertia *	kg*mm²	307.5 to 325.4	1,162 to 1,248	4,388 to 4,622	18,799 to 20,177
Minimum Bore Diameter	mm	ø 45.875	ø 19.05	ø 25.40	ø 34.925
Minimum Bore Diameter	in	ø 0.625	ø 0.750	ø 1.000	ø 1.375
Maximum Bore Diameter	mm	ø 25.40	ø 34.925	ø 49.2125	ø 74.6125
	in	ø 1.000	ø 1.375	ø 1.9375	ø 2.9375
Brake Life S	tatic Cycles	2 million			
B10d S	tatic Cycles	4 million			
Minimum Disengagement Pressure	bar	5.5			
Maximum Air Pressure	bar	8			
Ambient Temperature	°C	0 to 65.5			
Maximum Unit Temperature **	°C	85			
Weight	kg	3.0	5.9	15.6	27.6

<sup>\*</sup>Dependent on unit bore size.

## **Optional Solenoid Valve**

Nexen's optional solenoid valve offers machine operators additional safety and peace of mind by allowing users to see at a glance whether or not the brake is disengaged. The manual override button provides an easy option for manual brake disengagement.

To Brake Nexen's solenoid valve mounts easily on any ZSE brake and operates using standard 80 PSIG compressed air and 24VDC controls. Visual Disengagement Indication Manual Disengagement Button 1/8 NPT Simple Connections: - 24VDC control - 80 PSIG shop air Exhaust PRODUCT NUMBER: 964650 Silencer Air Supply Manual **Tube Fitting** Override **Lead Wires** 3 ft. cable

<sup>\*\*</sup> As measured with the ZSE-S thermal sensor.

## **Optional Quick Exhaust Valve**

Nexen's optional Quick Exhaust Valve offers machine operators additional safety through quicker, more consistent response times when brake engagement is called for.

Nexen's Quick Exhaust Valve mounts easily on any Nexen ZSE brake and operates using standard 80 PSIG compressed air.

ZSE Unit Size	Quick Exhaust Valve Part Number			
450, 600, 800	945100 (.125-27 NPT)			
1000	945125 (.250-18 NPT)			



## **Smart ZSE (ZSE-S) Sensor Connections**

### **Industry 4.0 Solution**

Nexen Smart ZSE Brakes (ZSE-S) are available with Industry 4.0 compatible smart internal sensors. These sensors detect the disengagement status and internal unit temperature to maximize machine efficiency and safety.

#### ENGAGEMENT/DISENGAGEMENT VERIFICATION

Having this information available aides with:

- Motor/Drive Programming
- Safe Machine/System Design
- Operational Feedback

#### INTERNAL TEMPERATURE OF UNIT

Having this information available aides with:

- Avoiding Overheat Conditions
- Maximizing Unit Life
- Maximizing Operating RPM



Internal Temperature Sensor		
Sensor Type	Platinum RTD (Resistive Thermal Device)	
Sensor Measurement	PT100 (DIN Standard)	
Sensing Configuration	2, 3, 4 Wire Configurable	
Connector	4 Pin M8 DIN	

Disengagement Sensor		
Operating Principal	Inductive Proximity Sensor	
Sensor Output	PNP Normally Open	
Supply Voltage	10 to 30 VDC	
Output Current	100 mA	
Protection	Short-Circuit & Voltage Reversal Protection	
Fieldbus Connectivity *	IO-Link v1.0	
Connector	3 Pin M8 DIN	

<sup>\*</sup> If connected to an IO-Link sensor hub, IO-Link functionality is automatically enabled. If not using IO-Link, sensor defaults to standard PNP N.O. operation.

MEDICAL PRODUCTS
GANTRY SYSTEMS
PACKAGING
CONVEYING
INDUSTRIES & APPLICATIONS
ROBOTICS
AUTOMOTIVE
MACHINE TOOL
RENEWABLE ENERGY

## www.nexengroup.com

In accordance with Nexen's established policy of constant product improvement, the specifications contained in this document are subject to change without notice. Technical data listed in this document are based on the latest information available at the time of printing and are also subject to change without notice. For current information, please consult www.nexengroup.com or contact Nexen's Technical Support Group at the location to the right.



Nexen Group, Inc. 560 Oak Grove Parkway Vadnais Heights, MN 55127 (800) 843-7445 Fax: (651) 286-1099 www.nexengroup.com

Nexen has sales offices throughout the United States, Europe, Japan, and Australia.